TRACKEDGRANE RK36/2400



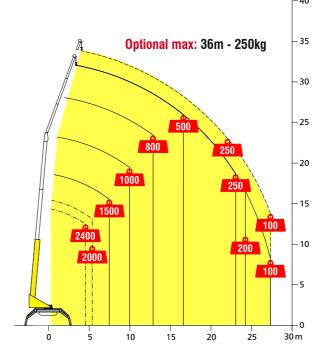
Technical Data

n)

4.5
1500 (optional 2400)
34 (optional 36)
32.6 (34.7)
23.4
4.9 / 8.0 / 11.1 (opt. 13.1)
2400 / 1500 / 800 / 500 / (250
85
162
+/- 310
50
23.1 (23.5)
16.6
12.9
10.0
7.5
5.4
15.8
18.8
30.5

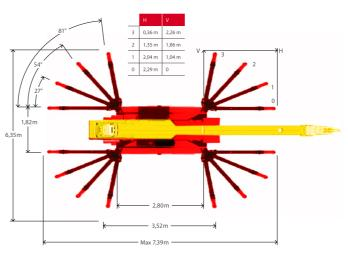


Working Range CRANE OPERATION



Please note: For full specifications and advice on working ranges and leg configurations, please contact our office.

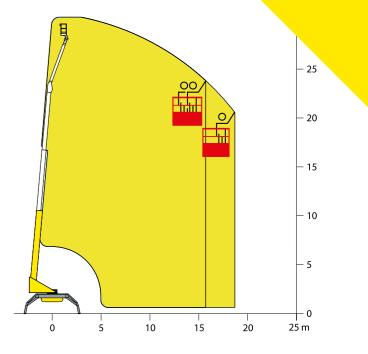
Dimensions

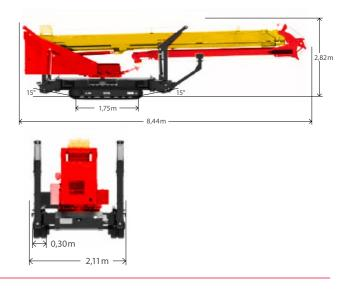






PLATFORM OPERATION





WORKING PLATFORM

Beside operation as a crane, this machine can also be used as working platform. Thanks to the EASY-LOCK system, a conversion from crane to platform operation is possible within shortest time.

- 250kg SWL platform (2 persons)
- Basket manual controls
- Rotation facility for 180° rotation

